# Elevated Atmospheric CO<sub>2</sub> Magnifies Intra-specific Variation in Seedling Growth of Honey Mesquite: An Assessment of Relative Growth Rates

H. Wayne Polley, <sup>1</sup> Charles R. Tischler, <sup>2</sup> and Hyrum B. Johnson <sup>3</sup>

Authors are <sup>1</sup>Ecologist, <sup>2</sup>Plant Physiologist, and <sup>3</sup>Ecologist, Grassland, Soil, and Water Research Laboratory, US Department of Agriculture, Agricultural Research Service, Temple, TX 76502.

## **Abstract**

The shrub honey mesquite (Prosopis glandulosa var. glandulosa Torr.) readily encroaches into rangelands in the southwestern United States that vary in annual rainfall by almost a factor of 5 (200 to 1 000 mm). This occurs partly because mesquite seedlings grow rapidly and become uncoupled from competition with established herbaceous vegetation. Species that occupy such a wide precipitation gradient frequently include plants that differ genetically in seedling growth rate. Whether atmospheric carbon dioxide (CO<sub>2</sub>) enrichment affects seedling biomass uniformly across mesquite genotypes or magnifies the expression of genetic variation in seedling growth remains unresolved. We measured the effects of CO<sub>2</sub> enrichment on growth of seedlings derived from 14 adult plants (open-pollinated families), 7 plants each from rangelands located near extremes of the rainfall gradient occupied by the shrub (arid southeastern New Mexico vs. mesic central Texas). Growth was measured over days 10 to 30 following emergence on well-watered seedlings in glasshouses at ambient and elevated CO2 concentrations (391 and 706 µmol⋅mol<sup>-1</sup>, respectively). Proportional responses of biomass (day 30) to CO<sub>2</sub> enrichment varied from 1.03 to 1.74 among families. CO<sub>2</sub> enrichment did not consistently favor the largest or fastest-growing families at ambient CO<sub>2</sub>. Rather, proportional responses of biomass to elevated CO<sub>2</sub> were highly correlated across families with the stimulation of relative growth rate (RGR) at elevated CO2. Biomass at ambient CO2 was 19% greater, on average, in families from mesic rangeland than from arid rangeland, but families from extremes of the precipitation gradient did not diverge by seedling size or response to CO<sub>2</sub>. Selection for greater RGR could augment the mean growth response of mesquite seedlings to CO2. Even in the absence of selection, CO2 enrichment could increase mesquite establishment by enhancing seedling growth and thereby exacerbate the management challenge of minimizing woody encroachment.

#### Resumen

El "Honey mesquite" (Prosopis glandulosa var. glandulosa Torr.) invade rápidamente los pastizales del suroeste de E.U.A. que varían en precipitación anual por casi un factor de cinco (200 a 1000 mm). Esto ocurre, en parte, porque las plántulas de "Honey mesquite" crecen rápidamente y llegan a desfasarse de la competencia con la vegetación herbácea establecida. Las especies que ocupan tan amplio gradiente de precipitación frecuentemente incluyen plantas que difieren genéticamente en la tasa de crecimiento de las plántulas. Un aspecto que aun esta sin resolver es si el enriquecimiento de dióxido de carbón (CO<sub>2</sub>) atmosférico afecta uniformemente la biomasa de las plántulas entre genotipos de "Honey mesquite" o magnifica la expresión de la variación genética del crecimiento de las plántulas. Medimos los efectos del enriquecimiento de CO<sub>2</sub> en el crecimiento de plántulas derivadas de 14 plantas adultas (familias de polinización abierta), 7 plantas, cada una proveniente de pastizales localizados cerca de los extremos del gradiente de precipitación en el que el arbusto invade los pastizales (el sudeste árido de New México versus la parte central mésica Texas). El crecimiento fue medido del día 10 al 30 después de la emergencia en plántulas con buen suministro de agua creciendo en condiciones de invernadero bajo concentraciones de CO<sub>2</sub> ambientales y elevadas (391 y 706 μmol·mol<sup>-1</sup>, respectivamente). Las respuestas proporcionales de la biomasa (día 30) al enriquecimiento de CO<sub>2</sub> variaron entre familias de 1.03 a 1.74. El enriquecimiento de CO<sub>2</sub> no favoreció consistentemente a las familias más grandes o de crecimiento más rápido bajo condiciones ambientales de CO<sub>2</sub>. Mas bien, las repuestas proporcionales de la biomasa a la elevación de CO<sub>2</sub> estuvieron altamente correlacionadas entre familias con la estimulación de la tasa relativa de crecimiento (RGR) en la concentración elevada de CO2. A la concentración ambiental de CO2, la biomasa de las familias provenientes del pastizal mésico fue en promedio 19% mayor que la de las provenientes del árido, pero las familias de los extremos del gradiente de precipitación no divergieron en el tamaño de plántula o en la repuesta al CO2. La selección en base a una mayor RGR pudiera aumentar la respuesta de crecimiento medio de las plántulas de "Honey mesquite" al CO<sub>2</sub>. Aun, en ausencia de selección, el enriquecimiento de CO<sub>2</sub> pudiera incrementar el establecimiento del "Honey mesquite" al aumentar el crecimiento de las plántulas y por lo tanto exacerbar la meta de manejo de minimizar la invasión de plantas leñosas.

Key Words: genotypic variation, grassland ecology, rangeland, shrub invasion, woody encroachment

## INTRODUCTION

Correspondence: Wayne Polley, USDA-ARS, Grassland, Soil, and Water Research Laboratory, Temple, TX 76502. Email: wpolley@spa.ars.usda.gov

Manuscript received 3 April 2005; manuscript accepted 13 November 2005.

The shrub honey mesquite (*Prosopis glandulosa* var. *glandulosa* Torr.) is an aggressive invader of rangelands in the southwestern United States that vary in annual rainfall from 200 to 1000 mm. Mesquite is successful as an invader partly because

seedlings of the species grow rapidly. By quickly extending a taproot into moist soil at depth, seedlings of honey mesquite may rapidly become uncoupled from competition with established herbaceous vegetation for water and other resources in surface soils (Brown and Archer 1989). Rapid seedling growth also may enhance tolerance of disturbances such as fire and herbivory (e.g., Bond and Midgley 2000).

Atmospheric carbon dioxide (CO<sub>2</sub>) enrichment usually increases the biomass or growth rate of honey mesquite seedlings (Polley et al. 1999; Derner et al. 2005) and other plant species (Poorter 1993; Bunce 1997), and has been found to exaggerate interspecific differences in plant growth and other traits (Groninger et al. 1995; Arp et al. 1998; Catovsky and Bazzaz 1999). Indeed, CO<sub>2</sub> enrichment often preferentially stimulates the relative growth rate (RGR; Poorter 1993) or biomass (Bunce 1997) of species that already grow rapidly.

Genotypes within a species also may respond differently to  $CO_2$  (Curtis et al. 1994; Zhang and Lechowicz 1995; Ward and Strain 1997), but this pattern is not consistent (e.g., Lüscher et al. 1998). Roumet et al. (2002) noted that genotypes differed in response to  $CO_2$  enrichment in only 7 of the 21 species that had been studied.

Plant traits that promote rapid growth in mesic sites are thought to be a liability in drier environments (Orians and Solbrig 1977; Smith and Huston 1989). Rapidly growing plants invest heavily in leaves (Tilman 1988; Poorter and Remkes 1990) and may exhibit high rates of transpiration per unit of leaf dry mass (Orians and Solbrig 1977), traits that may not be conducive to growth or survival when soils dry. If a tradeoff exists between rapid growth and tolerance of water limitation, mesquite from extremes of the precipitation gradient would be anticipated to differ genetically in seedling growth rate.

We grew progeny from adult mesquite plants (open-pollinated families) from mesic (central Texas) and arid (southeastern New Mexico) rangelands in glasshouses at near ambient (391 μmol·mol<sup>-1</sup>) and at elevated CO<sub>2</sub> concentrations (706  $\mu$ mol·mol<sup>-1</sup>). Well-watered seedlings of 7 families from each extreme of the precipitation gradient were harvested over days 10 to 30 after emergence to measure growth. With these data, we addressed 2 primary questions: 1) Does honey mesquite exhibit intraspecific variation in biomass or growth rate under favorable growth conditions? 2) How will intraspecific variation be impacted by CO<sub>2</sub> enrichment? Consistent with recent studies indicating that CO<sub>2</sub> enrichment often exaggerates interspecific growth differences (Poorter 1993; Bunce 1997), we hypothesized that increasing CO<sub>2</sub> would reinforce any differences in biomass among mesquite families by stimulating biomass proportionally more in families with the greatest RGR at ambient CO<sub>2</sub>. If greater biomass enhances seedling establishment or survival, CO<sub>2</sub> enrichment thus could accelerate the rate at which larger or more responsive genotypes dominate mesquite populations and exacerbate the challenge faced by rangeland managers to minimize mesquite encroachment.

## **METHODS**

## **Plant Culture**

Seeds were collected during the summers of 1995 and 1996 from 7 honey mesquite plants located near Temple in central

Texas (mean precipitation = 880 mm) and from 7 plants located on the Jornada Experimental Range, north of Las Cruces in southeastern New Mexico (mean precipitation = 200 mm). To ensure that different genotypes (families) were sampled in each rangeland, trees from which seeds were collected were located at least 2 km from major roads and were separated by at least 5 km. Honey mesquite is an outcrosser, so seeds from a given plant are half-sibs (Simpson 1977). To ensure that seeds from each family were of uniform size, seeds were individually weighed. Seeds were discarded if mass differed by more than 1 standard deviation from the family mean. We had not previously worked with the families investigated in this experiment.

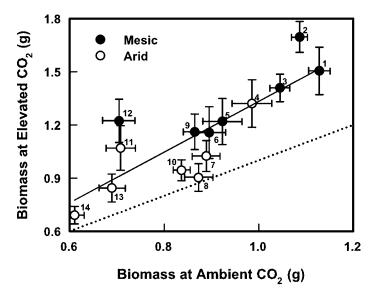
For each family, we planted 1 scarified seed into each of 80 pots (6.2 cm diameter and 25 cm deep) containing commercial potting soil on 17 May 1997. Following emergence of most seedlings 3 days later, we selected 60 pots per family with seedlings of uniform height and cotyledon size. These 60 pots then were randomly divided between 2 glasshouse bays that were maintained at nominal CO2 concentrations of either 390 or 700 μmol·mol<sup>-1</sup>, the latter representing the CO<sub>2</sub> level predicted by the end of the century. Position of pots within each bay was randomized every 2 days. To minimize any effect of glasshouse bay on plant performance, plants and the appropriate CO<sub>2</sub> treatment were switched on day 15 between bays. We added 100 ml of Hoagland's nutrient solution (Hoagland and Arnon 1950) to each pot on days 3, 10, 17, and 24 postemergence. Distilled water was applied as necessary to maintain soil near drip capacity.

Plants were harvested on days 10, 15, 20, 25, and 30 following emergence (n = 4 plants per family and CO<sub>2</sub> treatment, with a double harvest [n = 8] on days 10 and 30). At each harvest, we measured leaf area per plant (Model LI-300A, Li-Cor, Inc., Lincoln, NE) and washed soil from roots. All plant material was weighed after oven-drying at 60°C for 72 hours. The stable carbon (C) isotope composition of the sixth true leaf of each plant harvested on day 30 was measured by mass spectrometry and expressed as  $\delta^{13}$ C, % (parts per thousand) <sup>13</sup>C relative to a PeeDee belemnite reference standard (Isotope Services, Inc, Los Alamos, NM). Leaf  $\delta^{13}$ C values have been shown to correlate negatively with transpiration rates per unit of leaf area (Poorter and Farquhar 1994) and positively with leaf water-use efficiency, the ratio of leaf net photosynthetic rate to transpiration rate (Farquhar et al. 1989).

### **Growth and Statistical Analyses**

For each family and CO<sub>2</sub> treatment, we calculated means of standard growth analysis parameters with data collected over the 10–30 day interval. RGR, which represents the change in biomass per unit of biomass and time, was calculated as the slope of the linear relationship between the natural logarithm (ln) of total biomass and time. RGR is divisible into components of net assimilation rate (NAR) and leaf area ratio (LAR), the latter of which is divisible into components of specific leaf area (SLA) and leaf weight ratio (LWR). NAR (the change in biomass per unit of leaf area and time) was calculated with a formula from classical growth analysis appropriate for the linear relationship that existed between leaf area and biomass (Radford 1967; Hunt 1982). LAR (the ratio of leaf area to total biomass) and LWR (the

59(2) March 2006 129



**Figure 1.** Mean  $\pm$  SE (n=8) values of total biomass of seedlings from 14 families of honey mesquite (7 families each from arid and mesic rangelands) at elevated and ambient  $CO_2$  concentrations on day 30 following emergence. Numbers indicate the rank order of families by biomass at ambient  $CO_2$ . The dashed line denotes the 1:1 relationship. The solid line is a linear regression of biomass at elevated  $CO_2$  on biomass at ambient  $CO_2$  (P=0.0003, P=0.000).

ratio of leaf weight to total biomass) were calculated as the slopes of linear regressions (with intercepts through the origin) between leaf area and leaf weight and total biomass. SLA (the ratio of leaf area to leaf biomass) was calculated only for plants harvested on day 30. Regression slopes between ln (biomass) and time and between both leaf area and leaf weight and total biomass were compared with the F statistic (Weisberg 1980).

For each family and  $\mathrm{CO}_2$  treatment, we also calculated allometric coefficients to describe variation in the biomass of leaves or roots with changes in the total biomass of seedlings (e.g., Stirling et al. 1998). The allometric coefficient was calculated as the slope of the linear regression between the natural logarithm of the biomass of leaves or roots and the natural logarithm of total biomass. Regression slopes were compared with the F statistic (Weisberg 1980).

Data collected on days 10 and 30 were analyzed with a 2-way analysis of variance (ANOVA) that included  $CO_2$  treatment, family identity, and the  $CO_2 \times$  family interaction (Sokal and Rohlf 1981). Significant differences among means were assessed with Student-Newman-Keuls multiple range test.

#### CO<sub>2</sub> Control and Environmental Conditions

The CO<sub>2</sub> concentration of air in each glasshouse bay was measured at 4-minute intervals with a Li-Cor Model LI-6262 infrared gas analyzer (Li-Cor) that was calibrated daily against CO<sub>2</sub> gas standards. Air temperature was measured in the center of each bay and outside the glasshouse with fine-wire (25-µm diameter) thermocouples. Photosynthetic photon flux density (PPFD) was measured on the glasshouse roof with a silicon photodiode (LI-190SB, Li-Cor) and above plants in each bay with silicon detectors along a 1-m-long sensing surface (LI-191SA, Li-Cor).

Pure CO<sub>2</sub> gas was injected into the appropriate bay as required to maintain the elevated concentration. Air temperature within air-conditioned bays was maintained near that of outdoors by manually adjusting thermostatic controls.

The CO<sub>2</sub> concentration of air in 'ambient' and 'elevated' CO<sub>2</sub> treatments averaged 391 and 706  $\mu$ mol·mol<sup>-1</sup>, respectively. Standard deviations of CO<sub>2</sub> concentration were calculated daily, and averaged 8.3  $\mu$ mol·mol<sup>-1</sup> at elevated CO<sub>2</sub> and 23.6  $\mu$ mol·mol<sup>-1</sup> at the ambient CO<sub>2</sub> where concentration was not directly controlled. Means of daytime temperature were 27.9°C at elevated CO<sub>2</sub> (range among days = 27.0° to 29.3°C) and 28.7°C at ambient CO<sub>2</sub> (range among days = 27.1° to 29.8°C). The PPFD inside bays during daylight averaged 700 and 686  $\mu$ mol·m<sup>-2</sup>·s<sup>-1</sup> at elevated and ambient CO<sub>2</sub>, respectively, approximately 82% of the daytime mean measured above the glasshouse during the experiment (839  $\mu$ mol·m<sup>-2</sup>·s<sup>-1</sup>).

## **RESULTS**

Seedling biomass varied considerably among families (Fig. 1). Biomass on day 30 differed by almost a factor of 2 among the 14 families at ambient  $CO_2$  (range = 0.61 to 1.13 g). Seedling RGR differed little among the 14 families at ambient  $CO_2$  (range = 0.120 to 0.141  $g \cdot g^{-1} \cdot d^{-1}$ ; Table 1). Consequently, much of the biomass variation among families at ambient  $CO_2$  was determined by differences in seed mass (Table 2). Families from extremes of the precipitation gradient clearly did not segregate by size (Fig. 1), but the inclusion of families from both arid and mesic rangelands increased variation for seedling biomass. Families with the largest seedlings originated from mesic grassland in central Texas, whereas families with the smallest seedlings originated from arid rangeland in southeastern New Mexico.

Seedling biomass on day 30 was greater at elevated than at ambient CO<sub>2</sub> (Fig. 1). The positive effect of CO<sub>2</sub> on biomass was evident even by day 10, however. Elevated CO<sub>2</sub> increased seedling biomass on day 10 by a mean of 23% across families (mean [ $\pm$  SE] biomass = 0.065 [0.001] and 0.081 [0.001] g at ambient and elevated CO<sub>2</sub>, respectively; P < 0.0001, n = 112). This implies that CO<sub>2</sub> enrichment also increased RGR during the initial 10 days following emergence. Indeed, when calculated using mean seed mass per family as initial biomass, RGR during the initial 10 days of seedling growth increased across families by 39% at elevated compared to ambient CO<sub>2</sub> (0.075 and 0.054  $g \cdot g^{-1} \cdot d^{-1}$ , respectively). The family  $\times$  CO<sub>2</sub> interaction for day 10 biomass was not significant (P = 0.86), but the effects of elevated CO<sub>2</sub> on biomass differed among families on day 30 (the family × CO<sub>2</sub> interaction was significant, P = 0.02). The ratio of biomass at elevated CO<sub>2</sub> to biomass at ambient CO<sub>2</sub> on day 30 varied from 1.03 to 1.74 among families and was highly correlated with the stimulation of RGR over days 10 to 30 (P < 0.0001,  $r^2 = 0.78$ ; Fig. 2). The increase in RGR was, in turn, better correlated with the increase in NAR (P = 0.02,  $r^2 = 0.37$ ; Fig. 3) than with change in the LAR (P = 0.24,  $r^2 = 0.12$ ; Table 2), although the proportional change from smallest to largest values among families was similar for NAR and LAR (Table 1). CO2 enrichment increased both the absolute and proportional differences in biomass between the families with the largest and smallest seedlings (Fig. 1), but stimulation of biomass at

**Table 1.** Mean values of growth analysis parameters for seedlings from 14 mesquite families grown at ambient  $CO_2$  (391  $\mu$ mol·mol<sup>-1</sup>) for 30 days following emergence. Parentheses contain ratios of values measured at elevated  $CO_2$  (706  $\mu$ mol·mol<sup>-1</sup>) to values measured at ambient  $CO_2$ . Growth analysis parameters include relative growth rate (RGR;  $g \cdot g^{-1} \cdot d^{-1}$ ), net assimilation rate (NAR;  $g \cdot m^2 \cdot d^{-1}$ ), leaf area ratio (LAR;  $m^2 \cdot g^{-1}$ ), specific leaf area (SLA;  $m^2 \cdot g^{-1}$ ), and leaf weight ratio (LWR;  $g \cdot g^{-1}$ ). Numbers assigned to families indicate the rank order of families by biomass at ambient  $CO_2$ . Families originated from arid (A) or mesic (M) rangeland. Note that the implied equality between a growth analysis parameter and the product of the parameter's multiplicative components (i.e., RGR = NAR × LAR) does not hold for mean values reported here (Radford 1967).

Family	Origin	RGR	NAR	LAR	SLA	LWR
1	M	0.141 (0.96)	12.87 (1.18)	0.0108 (0.84)	0.0180 (0.85)	0.622 (1.02)
2	M	0.133 (1.09)	14.36 (1.27)	0.0089 (0.85)	0.0166 (0.81)	0.567 (1.04)
3	M	0.135 (1.02)	14.56 (1.35)	0.0097 (0.75)	0.0180 (0.78)	0.560 (1.00)
4	Α	0.133 (0.98)	15.38 (1.15)	0.0084 (0.87)	0.0173 (0.87)	0.536 (0.98)
5	M	0.136 (0.99)	13.03 (1.11)	0.0107 (0.94)	0.0191 (0.93)	0.601 (0.99)
6	M	0.120 (1.02)	12.08 (1.29)	0.0111 (0.74)	0.0201 (0.85)	0.593 (0.94)
7	Α	0.128 (0.93)	15.44 (1.01)	0.0086 (0.98)	0.0179 (1.00)	0.499 (1.00)
8	Α	0.126 (0.98)	13.04 (1.32)	0.0094 (0.83)	0.0188 (0.83)	0.527 (1.03)
9	M	0.132 (1.01)	13.73 (1.17)	0.0097 (0.87)	0.0179 (0.87)	0.565 (0.99)
10	Α	0.118 (0.99)	11.14 (1.24)	0.0104 (0.83)	0.0195 (0.89)	0.563 (0.97)
11	Α	0.124 (1.03)	13.36 (1.46)	0.0097 (0.75)	0.0193 (0.85)	0.532 (0.92)
12	M	0.126 (1.14)	13.07 (1.34)	0.0103 (0.86)	0.0181 (0.84)	0.587 (1.01)
13	Α	0.124 (1.00)	12.30 (1.15)	0.0105 (0.83)	0.0207 (0.85)	0.552 (1.01)
14	Α	0.123 (0.96)	12.26 (1.13)	0.0094 (0.95)	0.0198 (0.88)	0.540 (0.99)

elevated  $CO_2$  was not related to either RGR over days 10 to 30 or day 30 biomass at ambient  $CO_2$  (P > 0.38; Table 2).

The benefits of greater NAR to RGR at elevated  $CO_2$  were partly offset by declines in LAR that resulted mostly from reductions in SLA (Fig. 4). Changes in LWR were not significantly correlated with the response of NAR to  $CO_2$  enrichment (Table 2). Because of offsetting changes in NAR and LAR,  $CO_2$  enrichment did not significantly affect the RGR of seedlings over days 10 to 30 when assessed across families (P=0.50). Seedling RGR was slightly, but significantly, greater across  $CO_2$  treatments for families from mesic than from arid rangelands, as determined by comparing the slopes of linear regressions of ln (biomass) on time (P<0.01; 0.134 and 0.124 g·g<sup>-1</sup>·d<sup>-1</sup>, respectively).

NAR was linearly correlated with leaf  $\delta^{13}$ C values at both ambient (P=0.03,  $r^2=0.34$ ) and elevated CO<sub>2</sub> concentrations (P=0.02,  $r^2=0.36$ ), such that greater values of NAR were associated with less negative values of  $\delta^{13}$ C (Fig. 5). Elevated CO<sub>2</sub> increased the allometric coefficient of biomass partitioning to roots from 0.93 to 0.97 (P<0.005), but did not alter the allometry of biomass partitioning to leaves

**Table 2.** P values and  $r^2$  values from linear regression analyses of relationships among seedling biomass (day 30), seed mass, and growth analysis parameters (relative growth rate, RGR; leaf area ratio, LAR; net assimilation rate, NAR; leaf weight ratio, LWR) of seedlings from 14 mesquite families grown at elevated (706  $\mu$ mol·mol<sup>-1</sup>) or ambient (391  $\mu$ mol·mol<sup>-1</sup>) CO<sub>2</sub> concentrations for 30 days following emergence.

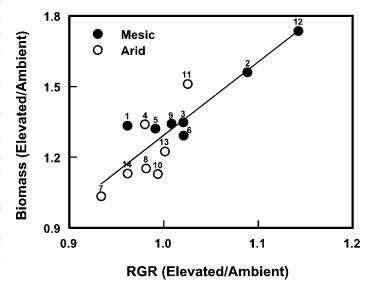
Dependent variable	Independent variable	$r^2$	P value
Biomass (ambient)	Seed mass	0.66	0.0005
RGR (elevated/ambient)	LAR (elevated/ambient)	0.12	0.24
Biomass (elevated/ambient)	RGR (ambient)	0.06	0.39
Biomass (elevated/ambient)	Biomass (ambient)	0.005	0.82
NAR (elevated/ambient)	LWR (elevated/ambient)	0.004	0.33

(P > 0.75). For a given value of total biomass, therefore, seedlings grown at elevated CO<sub>2</sub> had greater root biomass.

## **DISCUSSION**

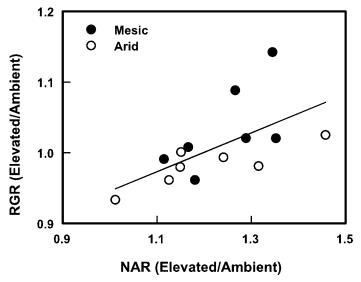
## Intra-specific Variation in Biomass and CO<sub>2</sub> Response

The 14 families of honey mesquite we studied varied considerably in both seedling biomass (0.61 to 1.13 g) and in the proportional



**Figure 2.** The relationship between the mean relative increase in total biomass of seedlings from 14 families of honey mesquite (7 families each from arid and mesic rangelands) at elevated  $CO_2$  and the proportional increase in relative growth rate (RGR) of seedlings at elevated  $CO_2$ . Biomass was measured on day 30 following emergence. RGR was calculated over days 10 to 30. The line is a linear regression between the stimulation of biomass and the increase in RGR (P < 0.0001, P = 0.78). Numbers indicate the rank order of families by biomass at ambient  $CO_2$ .

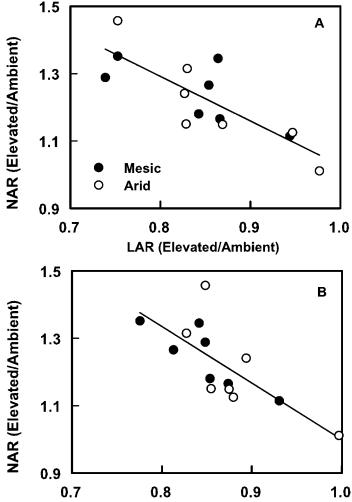
59(2) March 2006 131



**Figure 3.** The relationship between the proportional increase in relative growth rate (RGR) of seedlings from 14 families of honey mesquite (7 families each from arid and mesic rangelands) at elevated  $CO_2$  and the relative increase in net assimilation rate (NAR) of seedlings at elevated  $CO_2$ . RGR and NAR were calculated over days 10 to 30 following emergence. The line is a linear regression between the stimulation of RGR and the increase in NAR (P=0.02,  $r^2=0.37$ ).

response of biomass to CO<sub>2</sub> enrichment (1.03 to 1.74). Significantly, however, the proportional response of biomass to CO<sub>2</sub> enrichment was not well-correlated across families, with variation in either seedling biomass or RGR at ambient CO<sub>2</sub>. Although CO<sub>2</sub> enrichment exaggerated size inequities among families, elevated CO<sub>2</sub> did not consistently favor the families with the largest or fastest-growing seedlings at ambient CO<sub>2</sub>. These results are contrary to both our hypothesis and to the pattern that has been observed in interspecific comparisons (Poorter 1993; Bunce 1997; Atkin et al. 1999). Biomass stimulation at elevated CO<sub>2</sub> may have differed among families because of RGR differences that existed at ambient CO<sub>2</sub> and because of differences in the responses of RGR to CO<sub>2</sub> (Poorter 1993). Families with the most rapidly growing seedlings at ambient CO<sub>2</sub> will exhibit the greatest proportional increases in biomass at elevated CO<sub>2</sub> if CO<sub>2</sub> enrichment stimulates RGR similarly among families (Bunce 1997). The greater the differences in RGR among families at ambient CO<sub>2</sub>, the more consistent will be the relationship between stimulation in biomass at elevated CO<sub>2</sub> and RGR at ambient CO<sub>2</sub>. By contrast, variation in biomass responses to CO<sub>2</sub> must be determined primarily by differences in the stimulation of RGR when, as here, RGR at ambient CO<sub>2</sub> is similar among the plant groups investigated.

Differences in the responses of mesquite families to CO<sub>2</sub> enrichment were linked most directly to differences in the responses of NAR, rather than to changes in LAR. That is, CO<sub>2</sub> enrichment stimulated growth primarily by increasing rates of net carbon uptake (photosynthesis minus plant respiration) per unit of leaf area. This link between the response of RGR to CO<sub>2</sub> and CO<sub>2</sub> effects on NAR has been noted in studies which included several species (Bunce 1997; Tischler et al. 2000), but has not, to our knowledge, been reported for intraspecific comparisons. Contrary to the pattern reported by Bunce (1997), increases in NAR at elevated CO<sub>2</sub> were corre-



**Figure 4.** The relationship between the proportional increase in net assimilation rate (NAR) of seedlings from 14 families of honey mesquite (7 families each from arid and mesic rangelands) at elevated  $CO_2$  and relative changes in (**A**) leaf area ratio (LAR) and (**B**) specific leaf area (SLA) of seedlings at elevated  $CO_2$ . Growth analysis parameters were calculated over days 10 to 30 following emergence. Lines are linear regressions between the stimulation of NAR and changes in LAR (P = 0.0005,  $r^2 = 0.65$ ) and SLA (P = 0.002,  $r^2 = 0.56$ ).

SLA (Elevated/Ambient)

lated with decreases in both LAR and SLA that lessened the sensitivity of RGR to CO<sub>2</sub> enrichment. A negative correlation between NAR and both LAR and SLA is common in studies in which the RGR of species or genotypes is similar (Konings 1990). Atkin et al. (1999) observed that declines in SLA partly offset the positive effects of CO<sub>2</sub> enrichment on NAR among 10 species of *Acacia*. Across families, CO<sub>2</sub> enrichment also increased the allometric coefficient of biomass partitioning to roots. Rarely has CO<sub>2</sub> treatment been found to alter the allometry of biomass partitioning (Farrar and Williams 1991).

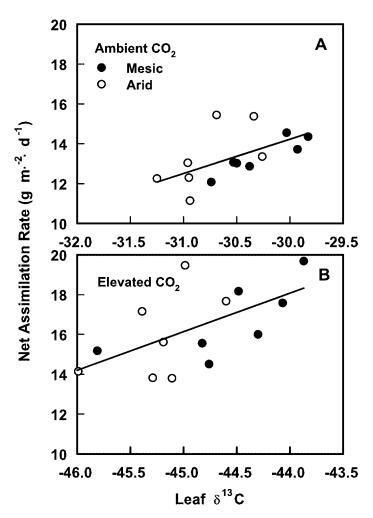
At both ambient and elevated CO<sub>2</sub>, greater values of NAR were associated with less negative values of  $\delta^{13}$ C. That is, NAR increased among mesquite families as leaf water use efficiency increased. Just the opposite relationship might be expected. Rapid rates of leaf gas exchange (presumably reflected in greater values of NAR) often are thought to be

associated with reduced values of water use efficiency (more negative values of  $\delta^{13}$ C; Ehleringer et al. 1990). Poorter and Farquhar (1994), by contrast, found no correlation between leaf C isotope values and NAR among the 24 herbaceous species they studied. The positive correlation between NAR and leaf water use efficiency coupled with the negative relationship across families between change in NAR and change in LAR at elevated  $CO_2$  implies that families that reduce LAR the most at elevated  $CO_2$  will realize the largest gain in water use efficiency.

Seedlings derived from mesic environments generally were larger, grew more rapidly, and showed a greater response to CO<sub>2</sub> enrichment than did those from arid environments, but biomass and growth did not differ consistently between honey mesquite families from extremes of the precipitation gradient. Nevertheless, the inclusion of families from extremes of the species' distribution range increased variation in mean biomass of honey mesquite seedlings. Among-family variation in seedling biomass at ambient CO<sub>2</sub> was, in turn, highly correlated with mean seed mass. This correlation may have been strengthened by limiting variation in seed mass to  $\pm 1$  standard deviation of the mean for each family before planting. Contrary to the general pattern observed here of greater seed mass in mesquite families from mesic than from arid rangeland, mean seed mass has been found to decrease as average precipitation rises in some studies involving multiple species (Baker 1972; but see Westoby et al. 1992).

## MANAGEMENT IMPLICATIONS

Atmospheric CO<sub>2</sub> enrichment increased seedling biomass in most families of honey mesquite and increased the inequity of seedling size among families under the favorable growth conditions employed. However, it remains to be established whether these intraspecific differences in seedling growth or in seedling response to CO<sub>2</sub> ultimately translate into differences in reproductive output (fitness) of mesquite. The most direct way in which CO<sub>2</sub> enrichment could change the relative abundances of genotypes is by differentially influencing seedling survivorship. Mesquite is most vulnerable to disturbances and to competition from neighboring plants as newly emerged seedlings (Brown and Archer 1989; Bond and Midgley 2000; Polley et al. 2002). In ungrazed grassland, seedling survivorship frequently is low because of competition from grasses for both light (Brown and Archer 1989; Bush and Van Auken 1990) and soil resources (Brown and Archer 1989; Van Auken and Bush 1997; Polley et al. 2002). By growing more rapidly, mesquite seedlings may more quickly become uncoupled from grass competition for essential resources (Brown and Archer 1989; Van Auken and Bush 1997). If survivorship during establishment in intact vegetation is positively correlated with seedling size or growth rate in mesquite, as it often is when multiple species are compared (Jakobsson and Eriksson 2000), CO2 enrichment thus may enhance selection for the largest or most responsive genotypes. Larger seedlings also have a competitive advantage over smaller seedlings (Westoby et al. 1992; Turnbull et al. 1999), an advantage that may, in turn, affect fitness. Large size or rapid growth, therefore, may be especially advantageous to mesquite seedlings that emerge with seedlings of other rangeland plants. The extent to which rising CO<sub>2</sub> affects selection in mesquite will depend partly on whether neighboring plants are



**Figure 5.** Relationships between mean values of net assimilation rate (NAR) and leaf  $\delta^{13}$ C for seedlings from 14 families of honey mesquite (7 families each from arid and mesic rangelands) at (**A**) ambient and (**B**) elevated CO<sub>2</sub> concentrations. NAR was calculated over days 10 to 30 following emergence. The  $\delta^{13}$ C was measured on leaves collected on day 30. Standard errors for  $\delta^{13}$ C values ranged from 0.080 to 0.235 at ambient CO<sub>2</sub> and from 0.189 to 0.369 at elevated CO<sub>2</sub>. Lines are linear regressions between NAR and leaf  $\delta^{13}$ C values (P=0.03,  $r^2=0.34$  at ambient CO<sub>2</sub> and P=0.02,  $r^2=0.36$  at elevated CO<sub>2</sub>). Note that leaf  $\delta^{13}$ C values were more negative at elevated than at ambient CO<sub>2</sub> because  $\delta^{13}$ C-depleted CO<sub>2</sub> was used for enrichment.

as sensitive to CO<sub>2</sub> enrichment as mesquite. Biomass of most plants increases at elevated CO<sub>2</sub>, but growth generally is less responsive to CO<sub>2</sub> in C<sub>4</sub> plants, such as the dominant grasses in mesquite-invaded rangeland, than in C<sub>3</sub> species (Poorter 1993).

The variation in seedling responses to elevated CO<sub>2</sub> we documented may not translate directly to field settings because responsiveness to CO<sub>2</sub> depends on environmental conditions and on the intensity of plant–plant interactions (Schmid et al. 1996). Biomass partitioning patterns change with plant size, so our results with seedlings also may not directly translate to larger mesquite plants. Ultimately, however, traits that underlie differences in plant performance, rather than composite metrics like size or growth rate, likely will be the targets of selection at elevated CO<sub>2</sub>. The response of NAR to CO<sub>2</sub> varied considerably among the mesquite families we studied, indicating that

59(2) March 2006 133

variation in physiological processes might be large enough for directional selection to occur. Selection for greater NAR could augment the mean growth response of honey mesquite to  $CO_2$  and exacerbate the challenge faced by rangeland managers to minimize mesquite encroachment. Even in the absence of selection, the ongoing increase in atmospheric  $CO_2$  concentration could enhance the establishment or survival of honey mesquite by enhancing seedling growth and thereby accelerate woody encroachment on both arid and mesic rangelands.

#### **ACKNOWLEDGMENTS**

Chris Kolodziejczyk maintained CO<sub>2</sub> and environmental controls, and Alicia Naranjo and Rod Pennington assisted with data collection. Suggestions from James Bunce and Justin Derner improved the manuscript.

## LITERATURE CITED

- ARP, W. J., J. E. M. VAN MIERLO, F. BERENDSE, AND W. SNIJDERS. 1998. Interactions between elevated CO<sub>2</sub> concentration, nitrogen and water: effects on growth and water use of six perennial plant species. *Plant Cell and Environment* 21:1–11.
- ATKIN, O. K., M. SCHORTEMEYER, N. McFARLANE, AND J. R. EVANS. 1999. The response of fast- and slow-growing *Acacia* species to elevated atmospheric CO<sub>2</sub>: an analysis of the underlying components of relative growth rate. *Oecologia* 120:544–554.
- BAKER, H. G. 1972. Seed weight in relation to environmental conditions in California. *Ecology* 53:997–1010.
- Bond, W. J., AND G. F. Midgley. 2000. A proposed CO<sub>2</sub>-controlled mechanism of woody plant invasion in grasslands and savannas. *Global Change Biology* 6: 865–869.
- Brown, J. R., AND S. Archer. 1989. Woody plant invasion of grasslands: establishment of honey mesquite (*Prosopis glandulosa* var. *glandulosa*) on sites differing in herbaceous biomass and grazing history. *Oecologia* 80:19–26.
- Bunce, J. A. 1997. Variation in growth stimulation by elevated carbon dioxide in seedlings of some  $C_3$  crop and weed species. *Global Change Biology* 3:61–66.
- Bush, J. K., and O. W. Van Auken. 1990. Growth and survival of *Prosopis glandulosa* seedlings associated with shade and herbaceous competition. *Botanical Gazette* 151:234–239.
- CATOVSKY, S., AND F. A. BAZZAZ. 1999. Elevated CO<sub>2</sub> influences the response of two birch species to soil moisture: implications for forest community structure. *Global Change Biology* 5:507–518.
- Curtis, P. S., A. A. Snow, and A. S. Miller. 1994. Genotype-specific effects of elevated CO<sub>2</sub> on fecundity in wild radish (*Raphanus raphanistrum*). *Oecologia* 97:100–105.
- DERNER, J. D., C. R. TISCHLER, H. W. POLLEY, AND H. B. JOHNSON. 2005. Seedling growth of two honey mesquite varieties under CO<sub>2</sub> enrichment. *Rangeland Ecology and Management* 58:292–298.
- EHLERINGER, J. R., J. W. WHITE, D. A. JOHNSON, AND M. BRICK. 1990. Carbon isotope discrimination, photosynthetic gas exchange, and transpiration efficiency in beans and range grasses. *Acta Œcologica* 11:611–625.
- FARQUHAR, G. D., J. R. EHLERINGER, AND K. T. HUBICK. 1989. Carbon isotope discrimination and photosynthesis. Annual Review of Plant Physiology and Plant Molecular Biology 40:503–537.
- Farrar, J. F. and M. L. Williams. 1991. The effects of increased atmospheric carbon dioxide and temperature on carbon partitioning, source-sink relations and respiration. *Plant, Cell and Environment* 14:819–830.
- Groninger, J. W., J. R. Seiler, S. M. Zedaker, and P. C. Berrang. 1995. Effects of elevated CO<sub>2</sub>, water stress, and nitrogen level on competitive interactions of simulated loblolly pine and sweetgun stands. *Canadian Journal of Forest Research* 25:1077–1083.
- Hoagland, D. R., and D. I. Arnon. 1950. The water-culture method for growing plants without soil. *California Agricultural Experiment Station Circular* 347:1–39.

- Hunt, R. 1982. Plant growth curves—The functional approach to plant growth analysis. Baltimore, MD: University Park. 248 p.
- JAKOBSSON, A., AND O. ERIKSSON. 2000. A comparative study of seed number, seed size, seedling size and recruitment in grassland plants. *Oikos* 88:494–502.
- Konings, H. 1990. Physiological and morphological differences between plants with a high NAR or a high LAR as related to environmental conditions. *In:* H. Lambers, M. L. Cambridge, H. Konings, and T. L. Pons [EDS.]. Causes and consequences of variation in growth rate and productivity of higher plants. The Hague, Netherlands: SPB Academic Publishing. p 101–123.
- LÜSCHER, A., G. R. HENDREY, AND J. NÖSBERGER. 1998. Long-term responsiveness to free air CO<sub>2</sub> enrichment of functional types, species, and genotypes of plants from fertile permanent grassland. *Oecologia* 113:37–45.
- Orians, G. H., AND O. T. Solbrig. 1977. A cost-income model of leaves and roots with special reference to arid and semiarid areas. *American Naturalist* 111:677–690.
- Polley, H. W., H. B. Johnson, and C. R. Tischler. 2002. Woody invasion of grasslands: evidence that CO<sub>2</sub> enrichment indirectly promotes establishment of *Prosopis glandulosa*. *Plant Ecology* 164:85–94.
- POLLEY, H. W., C. R. TISCHLER, H. B. JOHNSON, AND R. E. PENNINGTON. 1999. Growth, water relations, and survival of drought-exposed seedlings from six maternal families of honey mesquite (*Prosopis glandulosa*): responses to CO<sub>2</sub> enrichment. *Tree Physiology* 19:359–366.
- POORTER, H. 1993. Interspecific variation in the growth response of plants to an elevated ambient CO<sub>2</sub> concentration. *Vegetatio* 104/105:77–97.
- POORTER, H., AND G. D. FAROUHAR. 1994. Transpiration, intercellular carbon dioxide concentration and carbon-isotope discrimination of 24 wild species differing in relative growth rate. *Australian Journal of Plant Physiology* 21:507–516.
- POORTER, H., AND C. REMKES. 1990. Leaf area ratio and net assimilation rate of 24 wild species differing in relative growth rate. *Oecologia* 83:553–559.
- Radford, P. J. 1967. Growth analysis formulae—their use and abuse. *Crop Science* 7:171–175.
- ROUMET, C., G. LAURENT, G. CANIVENC, AND J. ROY. 2002. Genotypic variation in the response of two perennial grass species to elevated carbon dioxide. *Oecologia* 133:34–348.
- Schmid, B., A. Birrer, and C. Lavigne. 1996. Genetic variation in the response of plant populations to elevated CO<sub>2</sub> in a nutrient-poor, calcareous grassland. *In:* Ch. Körner and F. A. Bazzaz [eds.]. Carbon dioxide, populations, and communities. San Diego, CA: Academic Press. p 31–50.
- SIMPSON, B. B. 1977. Breeding systems of dominant perennial plants of two disjunct warm desert ecosystems. *Oecologia* 27:203–226.
- SMITH, T., AND M. Huston. 1989. A theory of the spatial and temporal dynamics of plant communities. *Vegetatio* 83:49–69.
- Sokal, R. P., and R. J. Rohlf. 1981. Biometry. 2nd ed. San Francisco, CA: W.H. Freeman. 858 p.
- STIRLING, C. M., M. HEDDELL-COWIE, M. L. JONES, T. W. ASHENDEN, AND T. H. SPARKS. 1998. Effects of elevated CO<sub>2</sub> and temperature on growth and allometry of five native fast-growing annual species. *New Phytologist* 140:343–354.
- TILMAN, D. 1988. Plant strategies and the dynamics and structure of plant communities. Princeton, NJ: University Press. 360 p.
- TISCHLER, C. R., H. W. POLLEY, H. B. JOHNSON, AND R. E. PENNINGTON. 2000. Seedling response to elevated CO<sub>2</sub> in five epigeal species. *International Journal of Plant Sciences* 161:779–783.
- TURNBULL, L. A., M. REES, AND M. J. CRAWLEY. 1999. Seed mass and the competition/colonization trade-off: a sowing experiment. *Journal of Ecology* 87:899–912.
- Van Auken, O. W., and J. K. Bush. 1997. Growth of *Prosopis glandulosa* in response to changes in aboveground and belowground interference. *Ecology* 78: 1222–1229.
- Ward, J. K., and B. R. Strain. 1997. Effects of low and elevated  $\rm CO_2$  partial pressure on growth and reproduction of *Arabidopsis thaliana* from different elevations. *Plant Cell and Environment* 20:254–260.
- Weisberg, S. 1980. Applied linear regression. New York, NY: John Wiley & Sons. 283 p. Westoby, M., E. Jurado, and M. Leishman. 1992. Comparative evolutionary ecology of seed size. *Trends in Ecology and Evolution* 7:368–372.
- ZHANG, J., AND M. J. LECHOWICZ. 1995. Responses to CO<sub>2</sub> enrichment by two genotypes of *Arabidopsis thaliana* differing in their sensitivity to nutrient availability. *Annuals of Botany* 75:491–499.